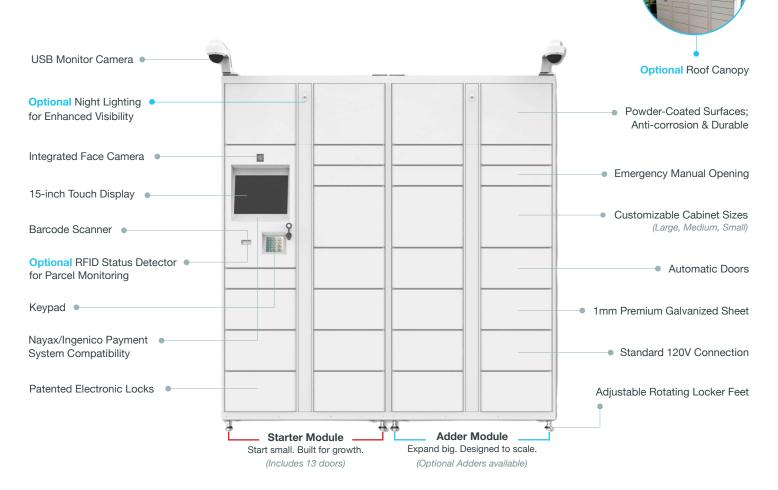


# Parcel Pro (kinsk)

## Revolutionizing Secure Parcel Lockers



#### STANDARD CONFIGURATIONS

- Remote Monitoring: Cost-efficient operation with remote performance management.
- · Weight Sensors: Identifies locker in use.
- Adjustable Design: Stable on any surface with rotating locker feet.
- Advanced Security: Tamper-resistant electronic locks for secure storage
- Maximized Space: Interlayer-free design maximizes cabinet storage capacity.
- Nighttime Accessibility: Integrated top lighting ensures 24/7 visibility and operation.
- Effortless Maintenance: Optimized structural and electrical design simplifies maintenance.
- Weatherproof Durability: Engineered for outdoor use, resistant to extreme weather conditions.
- Seamless Integration: Easily connects with third-party systems for smooth operations.
- Custom Color: Match your brand with any RAL color code.



#### OPTIONAL MODIFICATIONS



#### Indoor/Outdoor

Heavy-duty waterproofing with optional overhang canopy.



#### **Front-Loading Access**

Standard front panels; optional rear panels.



#### **Door Specifications**

Standard metal doors; optional glass doors.



#### **Locker Dimensions**

Adjustable dimensions tailored to customer needs.



#### **Metal Plate Thickness**

Customizable thickness for enhanced durability.



#### **Temperature Range**

External: -4°F to 122°F; Internal: -22°F to 140°F.



#### **Customized Branding**

Wrap design services at additional charge.



## Parcel Pro 🗐

Universal Parcel Locker Systems

#### HARDWARE SPECIFICATIONS

**Touchscreen:** 15" Touch Display (diagonal)

Power Supply: 120 VAC/60Hz

Rated Power: 113.5 W (Windows);

95.5W (Android)

Payment Terminal: Supports: Nayax, Ingenico

**Accepts:** Apple Pay, Google Pay, Debit/Credit, Uni Cards

Outer Material: Reinforced Steel

Inner Material: 304 Stainless Steel

**Insulation Layer:** 45 mm PU

#### OPERATING SPECIFICATIONS

**Internet:** 5G/WiFi/Ethernet

Barcode: 2D Scanner

Software: Cloud-based Management

System

Sensors: Temperature, Machine

Function, Power Manager

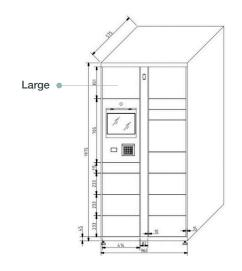
🔰 Bluetooth°

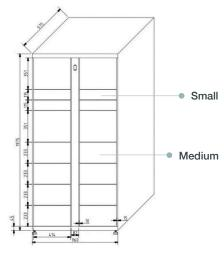
#### SOFTWARE

Management system includes 3 modules:

- $\ensuremath{\square}$  User Application (For pick-up)
- Courier Application (For drop-off)
- ☑ Locker Management System

## **Create the Perfect System**





#### **STARTERS**

CABINET	CABINET DIMENSIONS	# CABINETS
Large	H13.23" W13.78" D21.73"	3
Medium	H13.94" W13.78" D31.3"	7
Small	H8.58" W13.78" D31.3"	3

#### **ADDERS**

CABINET	CABINET DIMENSIONS	# CABINETS
Large	H13.23" W13.78" D21.73"	- Varies by Adder(s) - Selected
Medium	H13.94" W13.78" D31.3"	
Small	H8.58" W13.78" D31.3"	

## **Selection of Adders**

Modular allows up to 8 Adders



## Flawless Software Suite

For Easy Day-to-Day Operations

- Comprehensive Access: Monitor and customize essential operator controls while staying up to date on machine status.
- Actionable Insights: Generate detailed usage and stability reports to maximize user interaction.
- Remote Convenience: Manage your lockers from anywhere—laptop, PC, or mobile device.
- Reliable Support: Enjoy real-time monitoring, troubleshooting, and 24/7 live tech support, ensuring a long-lasting and reliable solution tailored to meet your business needs.

## Operation is Easy with...



#### FREE 1-YEAR WARRANTY

All orders come with a complimentary one year warranty consisting of 24/7 parts and services. Extended warranty available for purchase.